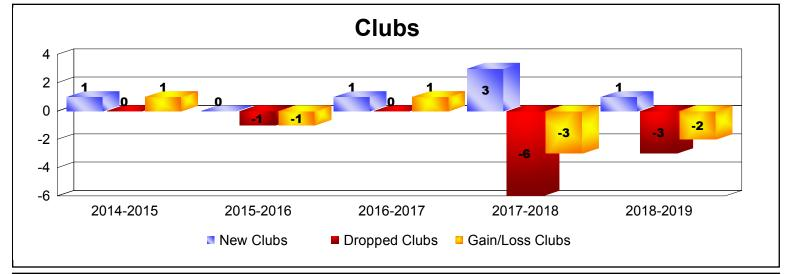
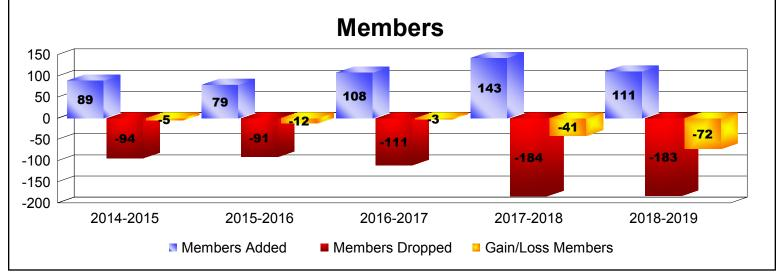
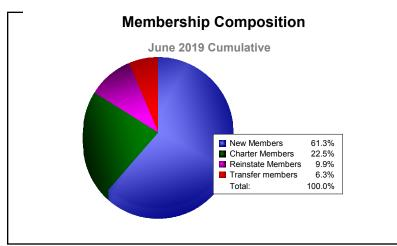
District 118 K

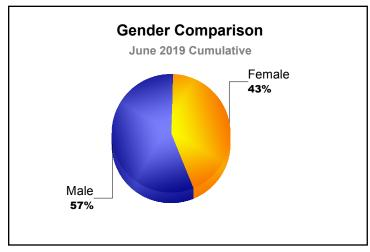
As of June 2019 Cumulative

Year	New Clubs	Dropped Clubs	Gain/ Loss Clubs	New Members	Charter Members	Reinstate Members	Transfer Members	Total Member Added	Total Members Dropped	Gain/ Loss Members
2014-2015	1	0	1	55	26	0	8	89	-94	-5
2015-2016	0	-1	-1	73	3	2	1	79	-91	-12
2016-2017	1	0	1	74	26	5	3	108	-111	-3
2017-2018	3	-6	-3	50	77	15	1	143	-184	-41
2018-2019	1	-3	-2	68	25	11	7	111	-183	-72
Average	1	-2	-1	64	31	7	4	106	-133	-27









MBR0065 Page 1 of 1 10/3/2019 3:12:01PM